SUBMERSIBLE MULTI-STAGE PUMPS





Clean water



Domestic use



Civil use



PERFORMANCE RANGE

- Flow rate up to **120 l/min** (7.2 m³/h)
- Head up to 42 m

APPLICATION LIMITS



- 10 m maximum immersion depth (with a sufficiently long power cable)
- Maximum liquid temperature +40 °C
- Suction down to 22 mm above ground level
- Continuous service \$1

CONSTRUCTION AND SAFETY STANDARDS

The pumps is complete with:

- power cablefloat switch
- hose connector Ø 35 mm
- complete connector with flap-check valve

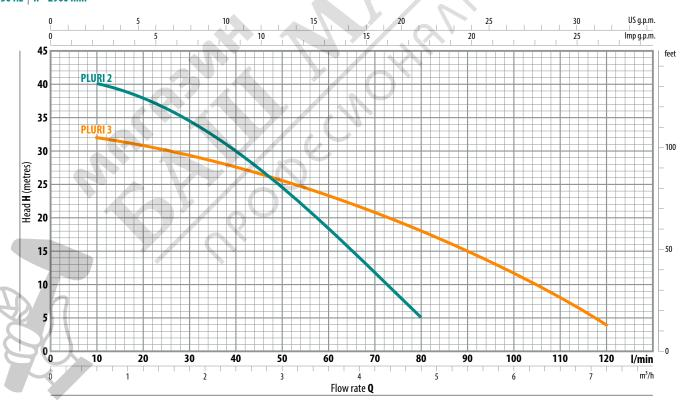
EN 60335-1 IEC 60335-1 CEI 61-150

EN 60034-1 IEC 60034-1 CEI 2-3



CHARACTERISTIC CURVES AND PERFORMANCE DATA

| 50 Hz | n= 2900 min⁻¹



MODEL	POWE	R (P2)	m³/h	0	0.6	1.2	1.8	2.4	3.0	3.6	4.2	4.8	5.4	6.0	6.6	7.2
Single-phase	kW	HP	l/min	0	10	20	30	40	50	60	70	80	90	100	110	120
PLURI 2	0.55	0.75		42	40	38	34	30	24	18	11.5	5				
PLURI 3	0.55	0.75	H metres	33	32	31	29.5	28	25.5	23	20.5	18	15	12	8	4

Q = Flow rate H = Total manometric head Tolerance of characteristic curves in compliance with EN ISO 9906 Grade 3B.

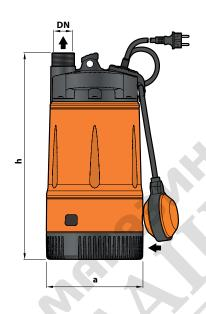
INSTALLATION AND USE

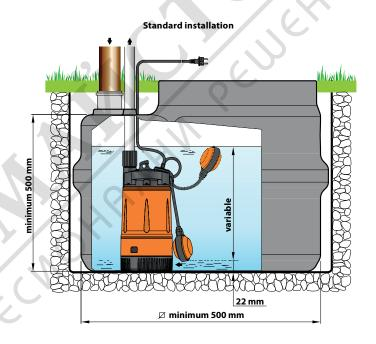
PLURI pumps are recommended for pumping clean water and liquids that are not chemically aggressive for the materials from which the pump is made.

Because of their high efficiency and reliability they are suitable for use in applications such as domestic water supply from reservoirs, tanks or relatively deep wells, for drawing rain water from cisterns to water gardens or for use in irrigation systems, etc.

CONSTRUCTION CHA	RACTERISTICS
DELIVERY BODY	Glass fibre reinforced technopolymer complete with threaded delivery port in compliance with ISO 228/1
PUMP BODY AND SUCTION FILTER	Glass fibre reinforced technopolymer
IMPELLERS	Noryl FE1520PW
MOTOR SHAFT	Stainless steel EN 10088-3 - 1.4104
TWO MECHANICAL SEALS	Motor side: Ceramic - Graphite - NBR
SEPARATED BY AN OIL CHAMBER	Pump side: Ceramic - Silicon carbide - NBR
POWER CABLE	H07 RN-F type 10 m long power cable with Schuko plug

DIMENSIONS AND WEIGHT





MODEL	PORT	N. STAGES	DIMENS	ONS mm	kg
Single-phase	DN		a	h	
PLURI 2 PLURI 3	11/4"	3	178	380	9.4

ABSORPTION

MODEL	VOLTAGE			
Single-phase	230 V	240 V	110 V	
PLURI 2	3.4 A	3.3 A	6.8 A	
PLURI 3	3.6 A	3.5 A	7.2 A	

PALLETIZATION

MODEL	GROUPAGE	CONTAINER			
Single-phase	n. pumps	n. pumps			
PLURI 2	60	80			
PLURI 3	60	80			